# Qualitative Data Analysis: Step by Step Guidelines from Collection to Analysis

Nada J. Alsaleh

PhD student at School of Education

University of Leicester

Lecturer at King Saud University in Riyadh

QMC, 3-5 May, 2016

# Who am 1?

W18 M5 S7 T12 R6 A35



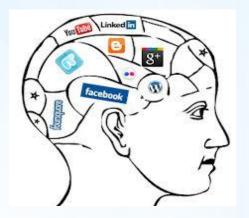
Research Methodology Data Collection

Data Analysis

Qualitative Data Analysis







Employ an educational intervention related to the design and assessment of learning activities using SN website resources aimed at promoting students' CT skills.

Research context

Research Question

Research Methodology

Data Collection

**Data Analysis** 

Qualitative data analysis

#### THE STATE OF SOCIAL MEDIA IN The recently most up-to-date statistics and analysis covering facebook, twitter, youtube & instagram. Provided by iFraij









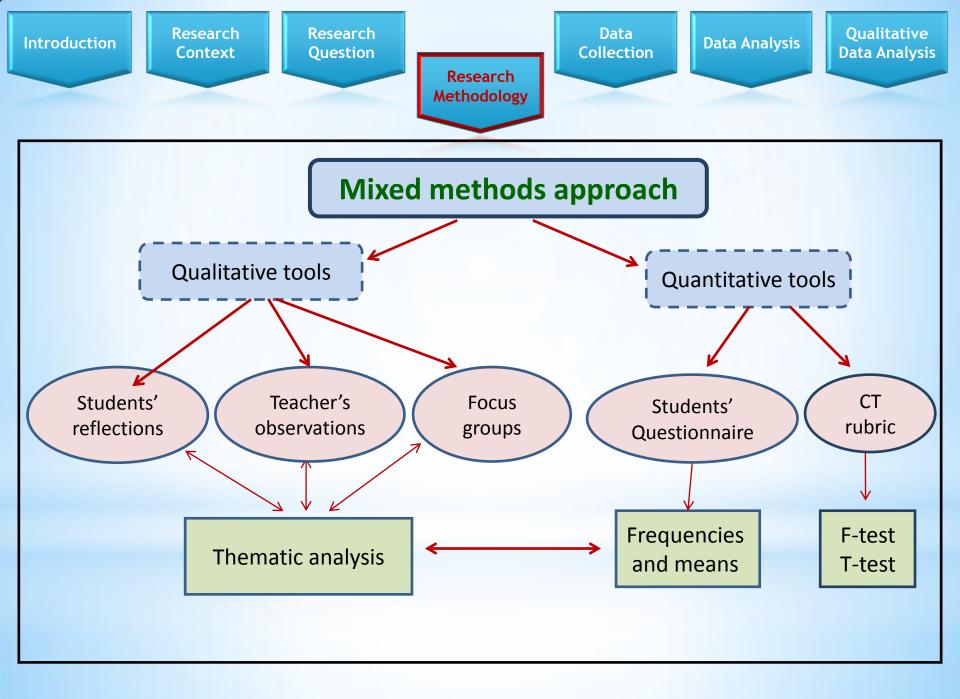
**Qualitative Data Analysis: Step by Step Guidelines from Collection to Analysis** Nada J. Alsaleh

na245@le.ac.uk

- Design and apply learning activities that aim to teach students how to evaluate different points of views and express their own opinions through argumentative writing.
- All the activities based on different SN websites' resources such as YouTube clips, Twitter tweets, Facebook pages, Wikipedia content and blogs.
- Undergraduate female students from School of Education at King Saud University.



 What is the effect of SN website-based learning activities on student participation in constructive activities and the development of CT skills?





## What is the smart way to collect right data?



Qualitative Data Analysis: Step by Step Guidelines from Collection to Analysis Nada J. Alsaleh na245@le.ac.uk



## Data Collection (Teacher observations)

- Every week, during the classroom (lecture).
- Recording the lectures.
- Observing the lectures by the researcher assistants.
- Transcribing the record and adding other observers notices immediately.
- Collecting teacher dairy and students questions.



## Data Collection (Students' reflections)

- During semester weeks (anytime).
- Via electronic media such as email or face to face.
- Collecting and organizing the reflections in one file.
- Sending specific questions to the students.



## Data Collection (Students focus groups)

- In the end of the semester, after all the lecturers finished.
- Setting different times and days for conducting the focus groups.
- Conducting the focus group by myself and it observed by the researcher assistant.
- Recording the focus group.
- Transcribing the focus group immediately after finishing and adding the observer's notices.

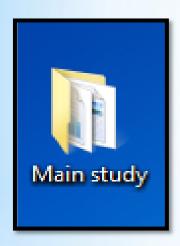


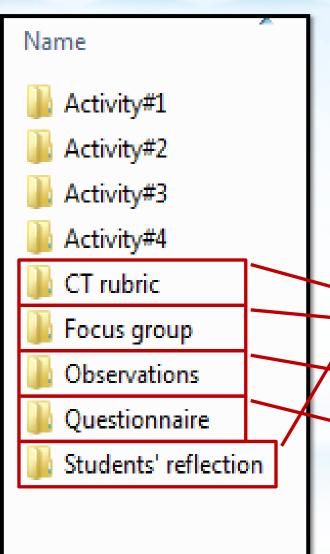
Research Context Research Question Research Methodology

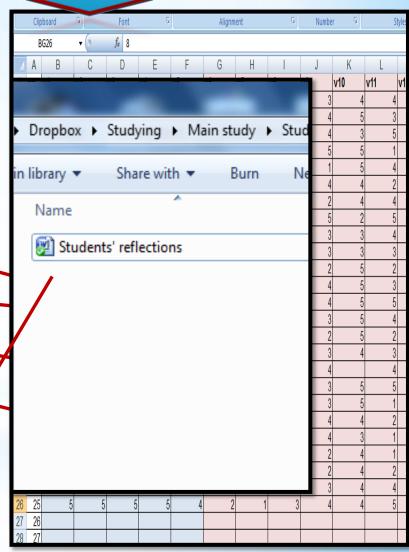


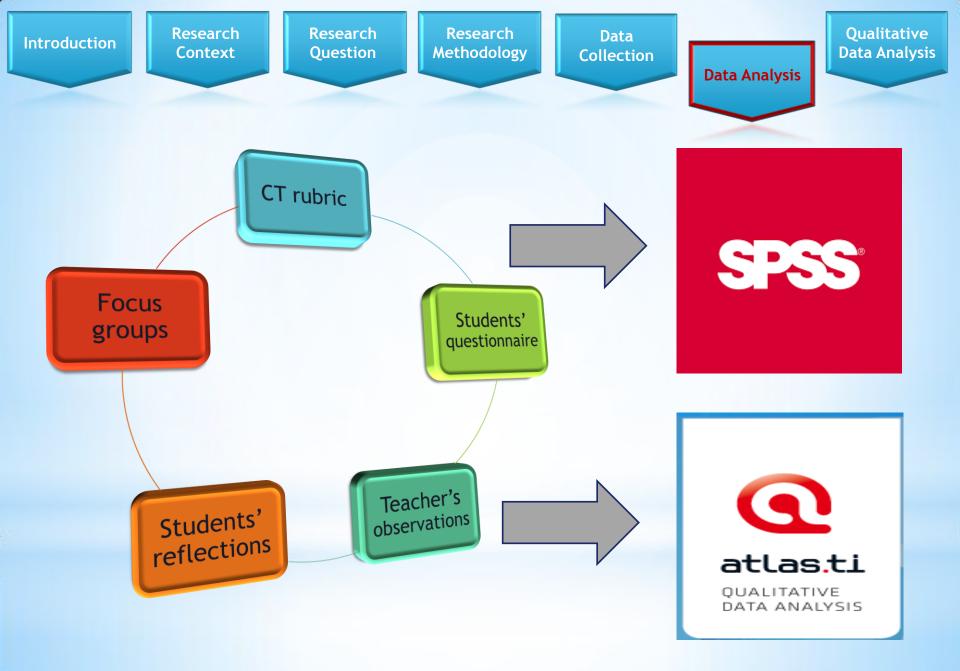
Qualitative Data Analysis











Qualitative Data Analysis: Step by Step Guidelines from Collection to Analysis Nada J. Alsaleh na245@le.ac.uk

Research Context Research Question Research Methodology Data Collection

**Data Analysis** 

Qualitative Data Analysis



Research Context

Research Question

Research Methodology

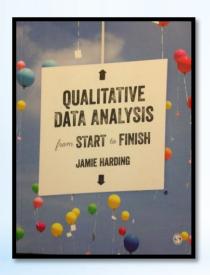





Qualitative **Data Analysis** 

## Before starting the qualitative data analysis:

1- Read some books about data analysis.









## Before starting the qualitative data analysis:

- 2- Attended several online lessons in Atlas software.
- 3- Downloaded the software on my computer.
- 4- I had some tutorials with some specialist professors in the qualitative data analysis.
- 5- Uploaded my data on the software.



Research Methodology Data Collection

Data Analysis

Qualitative Data Analysis

## Doing qualitative data analysis:

1- Read the transcripts several times.



Research Methodology Data Collection

Data Analysis

Qualitative Data Analysis

2- Identify initial categories based on your reading and your research questions.

Categorize

CT skills

CT awareness

**Factors** 

SN using

**Attitudes** 

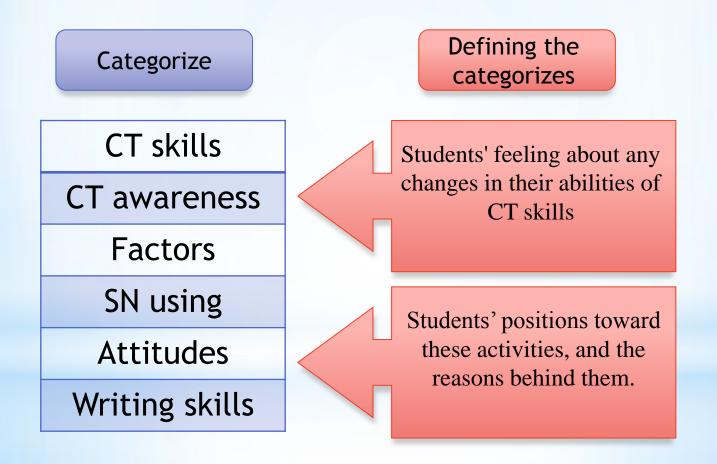
Writing skills

Research Context Research Question Research Methodology Data Collection

**Data Analysis** 

Qualitative Data Analysis

## 3- Define the categorizes.



Research Context Research Question Research Methodology Data Collection

**Data Analysis** 

Qualitative Data Analysis

#### 4- Determine the codes alongside the transcripts.

Categorize

CT skills

**CT** awareness

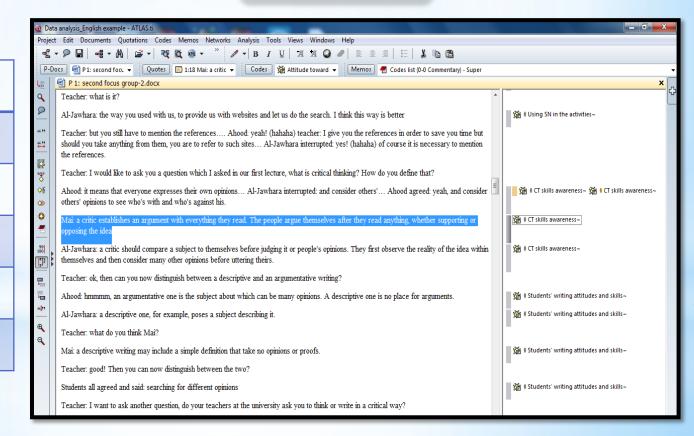
**Factors** 

SN using

**Attitudes** 

Writing skills

Codes



Research Methodology Data Collection

Data Analysis

Qualitative Data Analysis

5- Alert to an unexpected categorizes arising from data.

Feedback system

Traditional homework

6- Review the codes and the categorizes.



Research Methodology Data Collection

**Data Analysis** 

Qualitative Data Analysis

#### 7- Create sub-categorized and themes.

Categorizes

**Sub-categorizes** 

Themes

CT skills

**Attitudes** 

CT awareness

**Factors** 

SN using

Writing skills

Positive attitudes

Negative attitudes

Toward themselves

Toward the course

Toward the teacher




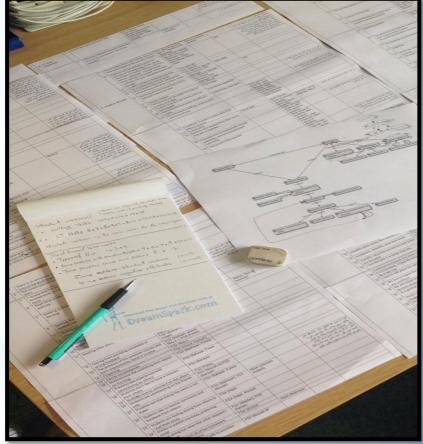
Research Context Research Question Research Methodology Data Collection

Data Analysis

Qualitative Data Analysis

8- Review the codes and the themes and their related to each sub-categorize.





Research Context Research Question Research Methodology Data Collection

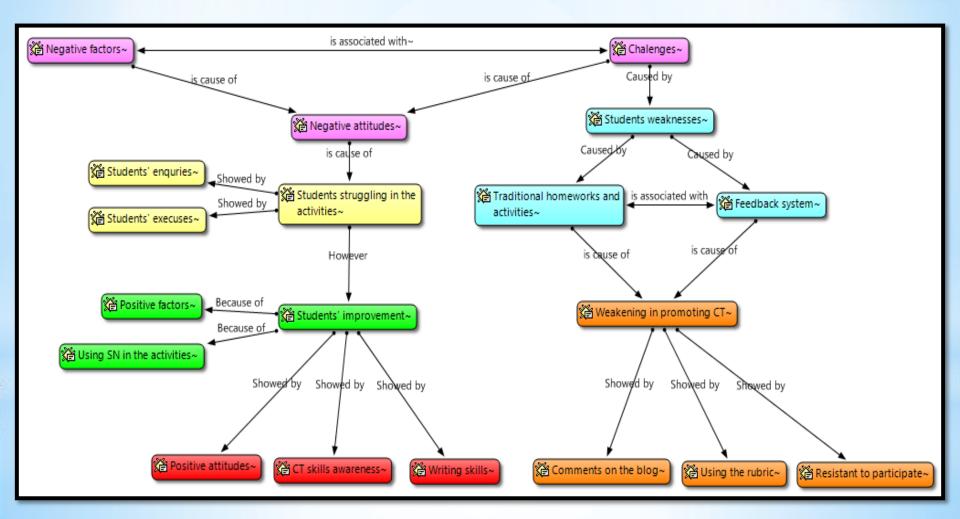
Data Analysis

Qualitative Data Analysis

#### 9- Find the relations between the themes.



#### 9- Draw the relations between the themes.



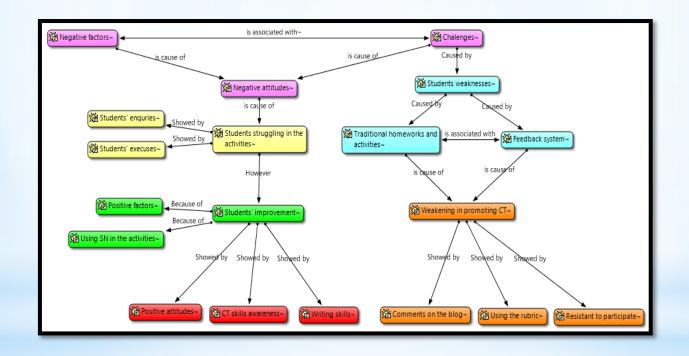


Research Methodology Data Collection

Data Analysis

Qualitative Data Analysis

#### Finally, write immediately about your findings.



## Thank you for your attention

Nada J. Alsaleh na245@le.ac.uk