

# **CHEM 108**

# **FUNDAMENTALS OF ORGANIC CHEMISTRY**

FOR B.Sc. PROGRAMS OF SCIENTIFIC COLLEGES

PRE-REQUISITES COURSE; CHEM 101 CREDIT HOURS; 4 (3+1)

Chemistry Department, College of Science, King Saud University

Dr Mohamed El-Neweh

# **CHAPTER 10**

# Fats, Lipids & Oils

#### Lipids

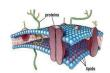
- o Family of biomolecules.
- o Lipids are biological molecules (biomolecules) that are insoluble in water but soluble in nonpolar solvents (nonpolar).
- o They are not defined by a particular functional group, thus they have a variety of structures and functions.
- o They are soluble in organic solvents but not in water (nonpolar).
- o They contain many nonpolar C-C and C-H bonds and few polar bonds resulting in their water insolubility.

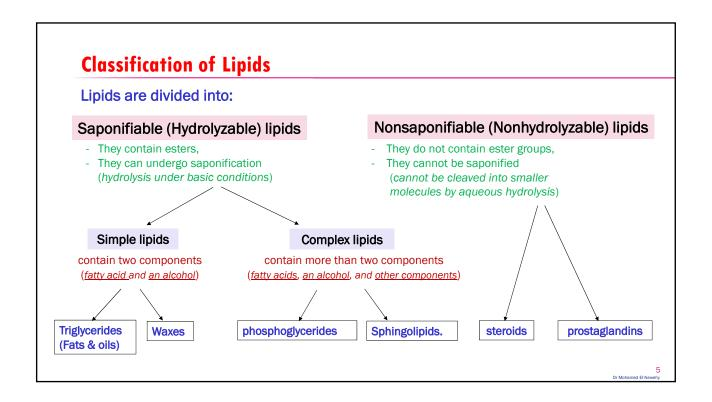
# Lipids

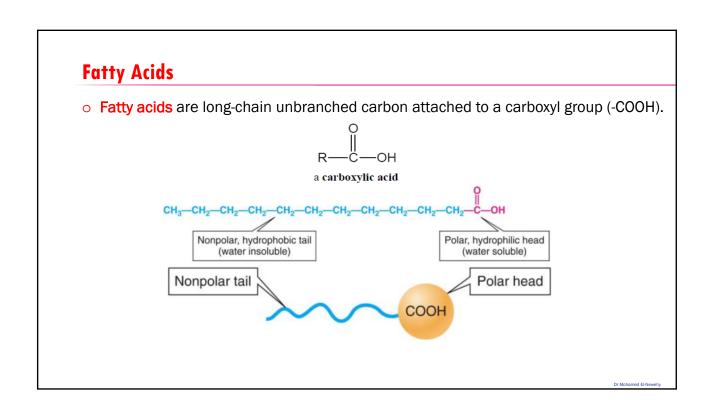
- o Lipids are biological molecules that are insoluble in water but soluble in nonpolar solvents (nonpolar).
- o The word lipid comes from the Greek lipos, which means "fat."
- o Lipids are the waxy, greasy, or oily compounds found in plants and animals.
- wax coating that protects plants
- used as energy storage
  - insulation against cold
- structural components (cell membranes)











#### **Characteristics of Fatty Acids:**

- They are usually have straight chains (no branches) that are about 10 to 20 carbon atoms in length.
- They usually have an even number of carbon atoms (counting the carboxyl carbon).
- The carbon chains may be;
  - saturated (all single bonds) or
  - unsaturated (containing double bonds).
- i.e. Functional groups are only the carboxyl group and the double bonds.
- The double bonds are usually in *cis* configurations:

Dr Mohamed FI-Newehy

## **Fatty Acids**

#### Saturated and Unsaturated Fatty Acids

Saturated fatty acids have no double bonds in their long hydrocarbon chains.

Stearic acid: CH<sub>3</sub>(CH<sub>2</sub>)<sub>16</sub>COOH Stearic Acid

(m.p. 71°C)

S tearic acid

They are solids at room temperature.

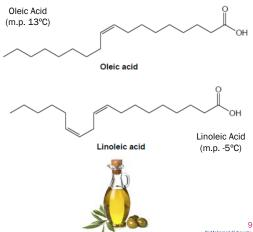
**Stearic acid** is found in palm oil, which is frequently used in handmade soap.





#### Saturated and Unsaturated Fatty Acids

- Unsaturated fatty acids have 1 or more double bonds (generally cis) in their long hydrocarbon chains.
  - Oleic acid (one double bond), and
  - Linoleic acid (two double bonds)
  - All have 18 carbons in the chain, but their melting points are different
- Oleic acid is derived mainly from "olive" oil. sesame oil, Sunflower, shea butter, coconut oil, ... etc.
- o Linoleic acid is found in soybean oil



## **Fatty Acids**

#### **Essential Fatty Acids**

- o Most of the fatty acids we need can be synthesized in the body.
- o Two fatty acids, *linoleic acid* and *linolenic acid*, both polyunsaturated fatty acids with 18-carbon chains, cannot be synthesized in the body and must be obtained from the diet.
- o These are essential fatty acids.
- o Both are found in plant and fish oils.
- In the body, they are used to produce hormone-like substances that regulate blood pressure, blood clotting, blood lipid levels, the immune response, and inflammatory reactions.

10 or Mohamed FI-Neweb

#### **Essential Fatty Acids**

o All fatty acids that bear the "omega" label are unsaturated, containing one or more double bonds.

Omega-n acids

n: the position of the first double bond

Linoleic acid is called an omega-6 acid, because of the position of the first C=C in the nonpolar chain.



# **Fatty Acids**

#### **Essential Fatty Acids**

Linolenic acid is called an omega-3 acid, because of the position of the first C=C in the nonpolar chain.

first C=C at C3 
$$\longrightarrow$$
 an omega-3 acid   
CH<sub>3</sub>CH<sub>2</sub>CH=CHCH<sub>2</sub>CH=CHCH<sub>2</sub>CH=CHCH<sub>2</sub>CH<sub>2</sub>CH<sub>2</sub>CH<sub>2</sub>CH<sub>2</sub>CH<sub>2</sub>CH<sub>2</sub>COOH   
linolenic acid   
1 2 3





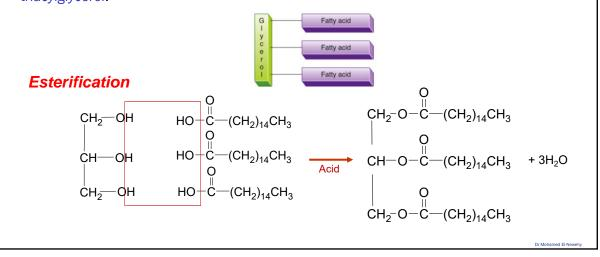
#### **Some Important Fatty Acids**

#C's	Name	Formula	MP	Common Sources
Saturated				
14	Myristic acid	CH <sub>3</sub> (CH <sub>2</sub> ) <sub>12</sub> COOH	54°C	Butterfat, coconut oil, nutmeg oil
16	Palmitic acid	CH <sub>3</sub> (CH <sub>2</sub> ) <sub>14</sub> COOH	63°C	Lard, beef fat, butterfat, cottonseed oil
18	Stearic acid	CH <sub>3</sub> (CH <sub>2</sub> ) <sub>16</sub> COOH	70°C	Lard, beef fat, butterfat, cottonseed oil
20	Arachidic acid	CH <sub>3</sub> (CH <sub>2</sub> ) <sub>18</sub> COOH	76°C	Peanut oil
Monounsaturated				
16	Palmitoleic acid	$CH_3(CH_2)_5CH=CH(CH_2)_7COOH$	-1°C	Cod liver oil, butterfat
18	Oleic acid	CH <sub>3</sub> (CH <sub>2</sub> ) <sub>7</sub> CH=CH(CH <sub>2</sub> ) <sub>7</sub> COOH	13°C	Lard, beef fat, olive oil, peanut oil
Polyunsaturated				
18	Linoleic acid	CH <sub>3</sub> (CH <sub>2</sub> ) <sub>4</sub> (CH=CHCH <sub>2</sub> ) <sub>2</sub> (CH <sub>2</sub> ) <sub>6</sub> COOH	-5°C	Cottonseed oil, soybean oil, com oil, linseed oil
18	Linolenic acid	CH <sub>3</sub> CH <sub>2</sub> (CH=CHCH <sub>2</sub> ) <sub>3</sub> (CH <sub>2</sub> ) <sub>6</sub> COOH	-11°C	Linseed oil, com oil
20	Arachidonic acid	CH <sub>3</sub> (CH <sub>2</sub> ) <sub>4</sub> (CH=CHCH <sub>2</sub> ) <sub>4</sub> (CH <sub>2</sub> ) <sub>2</sub> COOH	-50°C	Com oil, linseed oil, animal tissues
20	Eicosapentaenoic acid	CH <sub>3</sub> CH <sub>2</sub> (CH=CHCH <sub>2</sub> ) <sub>5</sub> (CH <sub>2</sub> ) <sub>2</sub> COOH		Fish oil, seafoods
22	Docosahexaenoic acid	CH <sub>3</sub> CH <sub>2</sub> (CH=CHCH <sub>2</sub> ) <sub>6</sub> CH <sub>2</sub> COOH		Fish oil, seafoods

Dr Mohamed FI-Neweh

# **Simple Lipids; Triglycerides**

 Animal fats and vegetable oils are esters composed of three molecules of a fatty acid connected to a glycerol molecule, producing a structure called a *triglyceride* or a *triacylglycerol*:



7

# **Simple Lipids; Triglycerides**

o Simple triacylglycerols have three identical fatty acid side chains.

three identical saturated carbon chains

o Mixed triacylglycerols have two or three different fatty acids.

Dr Mohamed FI-Newehy

## Simple Lipids; Fats & Oils

- o The fatty acids in a triglyceride molecule are usually not all the same;
- o Natural triglycerides are often mixtures of different triglyceride molecules.

#### Fats are

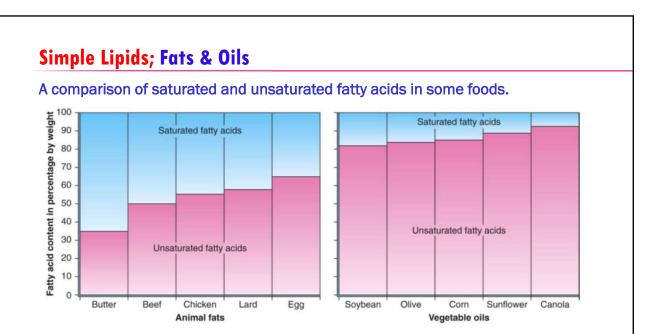


- triglycerides that are solids at room temp.
- usually derived from animals
- mostly saturated fatty acids



#### Oils are

- triglycerides that are liquids at room temp.
- usually derived from plants or fish
- mostly unsaturated fatty acids



# Simple Lipids; Fats & Oils

#### Chemical Properties of Fats and Oils Hydrolysis of Triglycerides

Triglycerides can be broken apart with water and an acid catalyst (*hydrolysis*), or by digestive enzymes called lipases:

$$\begin{array}{c} CH_2-O-C-C-(CH_2)_{14}CH_3 \\ \hline \\ CH-O-C-(CH_2)_7CH=CH(CH_2)_7CH_3 \\ \hline \\ CH_2-O-C-(CH_2)_8(CH_2CH=CH)_2(CH_2)_4CH_3 \\ \hline \\ CH_2-O-C-(CH_2)_8(CH_2CH=CH)_2(CH_2CH=CH)_2(CH_2)_4CH_3 \\ \hline \\ CH_2-C-(CH_2)_8(CH_2CH=CH)_2(CH_$$

#### Saponification of Triglycerides (Basic Hydrolysis)

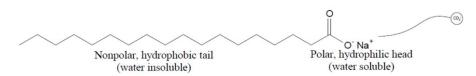
Triglycerides react with strong bases (NaOH or KOH) to form the carboxylate salts of the fatty acids, called soaps:

## Simple Lipids; Fats & Oils

## **Chemical Properties of Fats and Oils**

#### Soaps

- o NaOH produces a "hard" soap, commonly found in bar soaps;
- o KOH produces a "soft" soap, such as those in shaving creams and liquid soaps.
- o These salts combine two solubility characteristics:
  - a long, nonpolar, water-insoluble (*hydrophobic*) hydrocarbon "tail."
  - a charged, water-soluble (hydrophilic) "head."



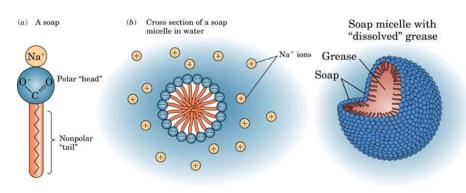
Dr Mohamed FLNewahy

## Simple Lipids; Fats & Oils

#### **Chemical Properties of Fats and Oils**

#### Soaps

In water, the "tails" become tangled, leaving the charged heads sticking out into the solution, forming a structure called a **micelle**.



## Simple Lipids; Fats & Oils

#### **Chemical Properties of Fats and Oils**

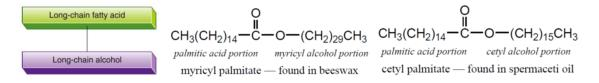
#### Hydrogenation

- o Alkenes are converted into alkanes with hydrogen gas (H<sub>2</sub>) and a catalyst (Pt, Ni, or some other metal).
- o This process is used to convert unsaturated vegetable oils, which are liquids at room temp., to saturated fats, which are solids at room temp.

Dr Mohamed El-Newehy

## **Simple Lipids; Waxes**

• Waxes are simple lipids contain a fatty acid joined to a long-chain (12-32 carbons) alcohol:



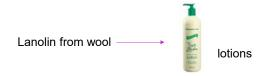
o Because of their long nonpolar C chains, waxes are very hydrophobic.

# **Simple Lipids; Waxes**

- Waxes are insoluble in water, and not as easily hydrolyzed as fats and oils.
- Waxes often occur in nature as protective coatings on feathers, fur, skin, leaves, and fruits.
- Waxes are used commercially to make cosmetics, candles, ointments, and protective polishes.

#### Beeswax



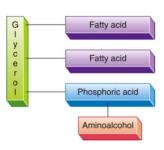


Dr Mohamad El Nawahy

# **Complex Lipids; Phospholipids**

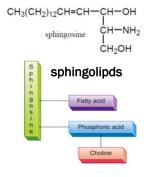
- o Phospholipids are lipids that contain a P atom.
- o There are two common types:

#### **Phosphoglycerol**



#### **Sphingolipids**

Sphingolipids are complex lipids that contain sphingosine instead of glycerol.



Dr Mohamed FI-News

## **Complex Lipids; Phospholipids**

#### **Phosphoglycerols**

- o Phosphoglycerols are complex lipids that are major components of cell membranes.
- o Structurally, they resemble a triacylglycerol, except the third fatty acid has been replaced with a phosphodiester bonded to an alcohol.

# **Complex Lipids; Phospholipids**

#### **Phosphoglycerols**

There are two types of phosphoglycerols;

- Cephalins are found in most cell membranes,
- They are particularly abundant in brain tissue.
- They are also found in blood platelets, and play a role in blood clotting.

Lecithin can act as an emulsifying agent:

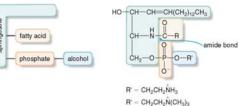
- important structural component of cell membranes.
- play a role in the transport of lipids in the blood stream.
- Commercially, lecithin extracted from soybeans is used as an emulsifying agent in margarine and candies to provide a smooth texture.

# **Complex Lipids; Phospholipids**

#### **Sphingomyelins**

o They do not contain a glycerol backbone, they have a sphingosine backbone instead.

o They do not contain an ester; their single fatty acid is bonded to the backbone by an amide bond.



 Sphingomyelins are found brain and nerve tissue, and in the myelin sheath that protects nerves.

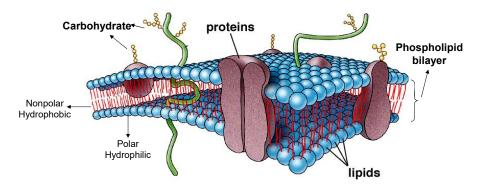
# **Complex Lipids; Phospholipids**

#### **Glycolipids**

- Glycolipids are sphingolipids that contain carbohydrates (usually monosaccharides).
- o They are also referred to as *cerebrosides* because of their abundance in brain tissue.

#### **Cell Membrane**

#### Fluid mosaic model



The cell membrane as being composed of a lipid bilayer, in which the nonpolar tails of lipids point towards the "interior" of the bilayer, leaving the polar, hydrophilic portions pointing outwards.

Semipermeable: selected nutrients can enter and waste products can leave.

Dr Mohamad El Naval

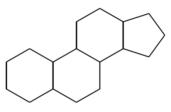
# Nonsaponifiable (Nonhydrolyzable) Lipids; Steroids

- o Steroids are classified as lipids because they are soluble in nonpolar solvents.
- They are nonsaponifiable because the components are not held together by ester linkages.
- o The basic steroid structure contains four fused rings:
- o Steroids have

nucleus which is 4 carbon rings.

attached groups that make the different types of compounds.

no fatty acids.



steroid ring system

30 or Mohamed FI-Neweb

#### Cholesterol

- o Cholesterol is the most abundant steroid in the body.
- It is an essential component of cell membranes, and is a precursor for other steroids, such as the bile salts, sex hormones, vitamin D, and the adrenocorticoid hormones.

CH<sub>3</sub> CH(CH<sub>2</sub>)<sub>3</sub>CHCH<sub>3</sub>

Cholesterol

o There is apparently a correlation between high levels of cholesterol in the blood and atherosclerosis.

Cholesterol is obtained from meats, milk, and eggs.

Cholesterol is synthesized in the liver from fats, carbohydrates and proteins.

No cholesterol in vegetable and plants.

Dr Mohamed El-Neweh

# Nonsaponifiable (Nonhydrolyzable) Lipids; Steroids

#### **Bile Salts**

- Bile is a yellowish brown or green fluid produced in the liver and stored in the gall bladder.
- Bile salts act like soaps and other emulsifiers: they contain both polar and nonpolar regions, helping to break fats in foods into smaller pieces, allowing them to be hydrolyzed more easily.

32 Or Mohamed FI-Neweby

#### **Steroid Hormones**

- o **A hormone** is a molecule that is synthesized in one part of an organism, which then elicits a response at a different site.
- Two types of steroids hormones:

#### 1. Sex hormones

Estrogens & progestins in females

Androgens in males

#### 2. Adrenal Cortical Steroids

33

# Nonsaponifiable (Nonhydrolyzable) Lipids; Steroids

#### **Steroid Hormones**

#### **Female Sex Hormones**

#### **Estrogens**

The estrogens estradiol and estrone control development of secondary sex characteristics, *regulate the menstrual cycle*, and are made in the ovaries.

#### **Progestins**

The progestin progesterone is called the "pregnancy hormone"; it is responsible for the preparation of the uterus for implantation of a fertilized egg.

#### **Steroid Hormones**

#### **Male Sex Hormones**

#### **Androgens**

Testosterone and Androsterone are androgens made in the testes.

They control the development of secondary sex characteristics in males.

35 Dr Mohamad El Navador

# Nonsaponifiable (Nonhydrolyzable) Lipids; Steroids

#### **Steroid Hormones**

#### **Adrenocorticoid Hormones**

- o The **adrenocorticoid hormones** are produced in the adrenal glands (located on the top of the kidney).
- o **Glucocorticoids** such as cortisol affect the metabolism of carbohydrates.
- o **Cortisol and its derivatives, cortisone and prednisolone** (synthetic) are powerful anti-inflammatory drugs used to treat arthritis and asthma.

#### **Steroid Hormones**

#### **Adrenocorticoid Hormones**

Mineralocorticoids regulate ion concentration (mainly Na<sup>+</sup>).

**Aldosterone** influences the absorption of Na<sup>+</sup> and Cl<sup>-</sup> in kidney tubules, thus regulating the retention of water in the body.

Dr Mohamad El Namahu

# Nonsaponifiable (Nonhydrolyzable) Lipids; Prostaglandins

**Prostaglandins** are carboxylic acids that contain a five-membered ring and have a wide range of biological activities.

HO 
$$CH_2CH$$
= $CH(CH_2)_3COOH$   $CH$ = $CHCH(CH_2)_4CH_3$   $CH$ = $CHCH(CH_2)_4$   $CH$ 

- o **Prostaglandins** are responsible for inflammation.
- o **Prostaglandins** also decrease gastric secretions, inhibit blood platelet aggregation, stimulate uterine contractions, and relax smooth muscles.
- o Aspirin and ibuprofen relieve pain and inflammation by blocking the synthesis of these molecules.

#### **Vitamins**

- o They are organic compounds required in small quantities for normal metabolism.
- o They must be obtained from the diet (our cells cannot synthesize them).
- o Vitamins are either water soluble or fat soluble.
- o The four fat-soluble vitamins (A, D, E, and K) are lipids and nonpolar.
- o They are found in fruits, vegetables, fish, liver, and dairy products.
- o Excess vitamins are stored in adipose cells to be used when needed.

Dr Mohamad El Namah

## Vitamins; Vitamin A

- $\circ$  It is found in *liver*, *fish*, and *dairy products*, and is made from  $\beta$ -carotene (the orange pigment in carrots).
- o It is needed for vision and for healthy mucous membranes.
- o Vitamin A deficiency causes night blindness and dry eyes and skin.



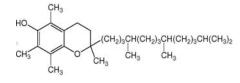
#### **Vitamins; Vitamin D**

- Vitamin D can be synthesized from cholesterol.
- It can be obtained in the diet from many foods, especially milk, and helps regulate Ca and P metabolism.
- o A deficiency of vitamin D causes rickets (bone malformation).

41

# Vitamins; Vitamin E

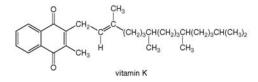
- o Vitamin E is an antioxidant, protecting unsaturated side chains in fatty acids from unwanted oxidation.
- o Deficiency of vitamin E causes numerous neurological problems, although it is rare.





## Vitamins; Vitamin K

o Vitamin K regulates the synthesis of clotting proteins (prothrombin), and deficiency of this leads to excessive or fatal bleeding.





or Mohamed FI-Neweh