بسم الله الرحمن الرحيم

140 MICRO

LAB 5 : PURIFICATION OF MICROORGANISM

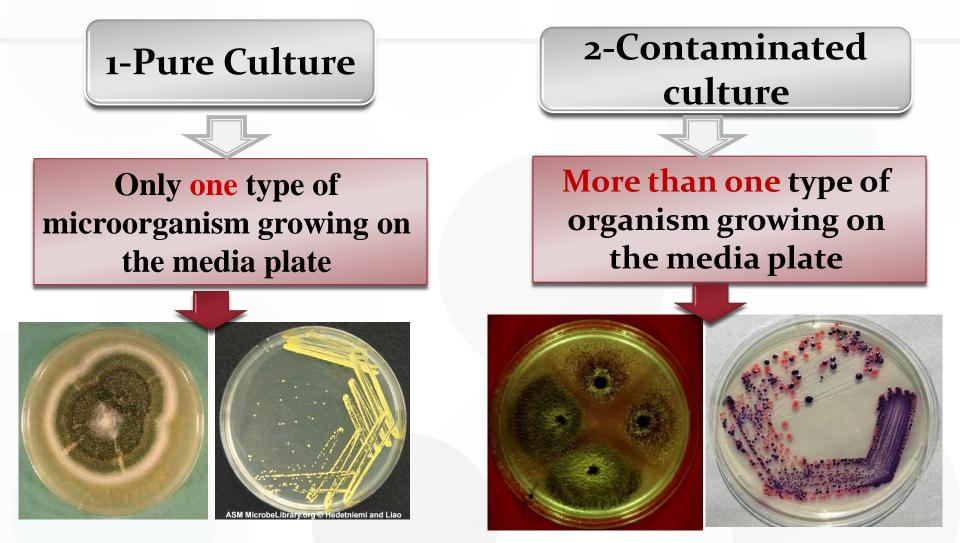
• Culture

The organism growing on the media plate is called as culture

• Colony

The number of cells of any organism living together

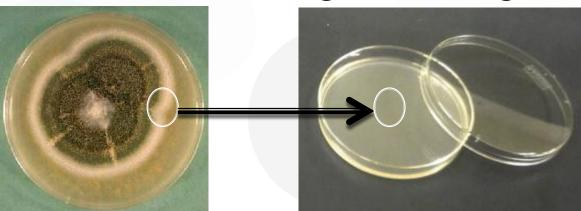
Types of Culture



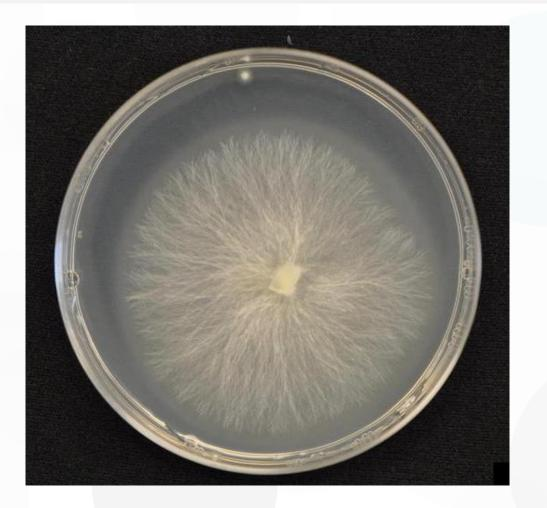
Purification of microorganism

Purification of Fungi:

- 1. Use a cork borer or pasture pipet.
- 2. Flame cork borer using alcohol 70% and allow to cool.
- 3. Cut few discs from the edge of an actively growing fungal colony.
- 4. Inoculate it (surface facing down) on the center another media plate with the help of flamed forceps
- 5. Incubate it for 3-5 days
- 6. Pure culture of the organism will grow.



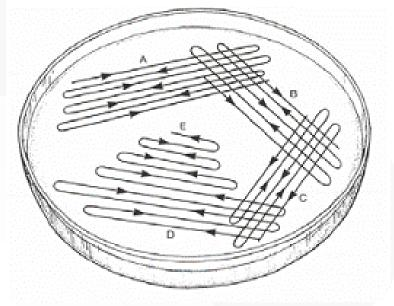
Result

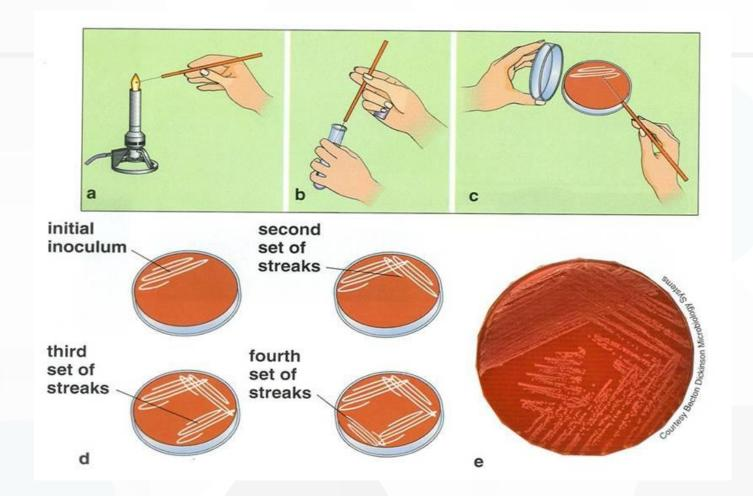


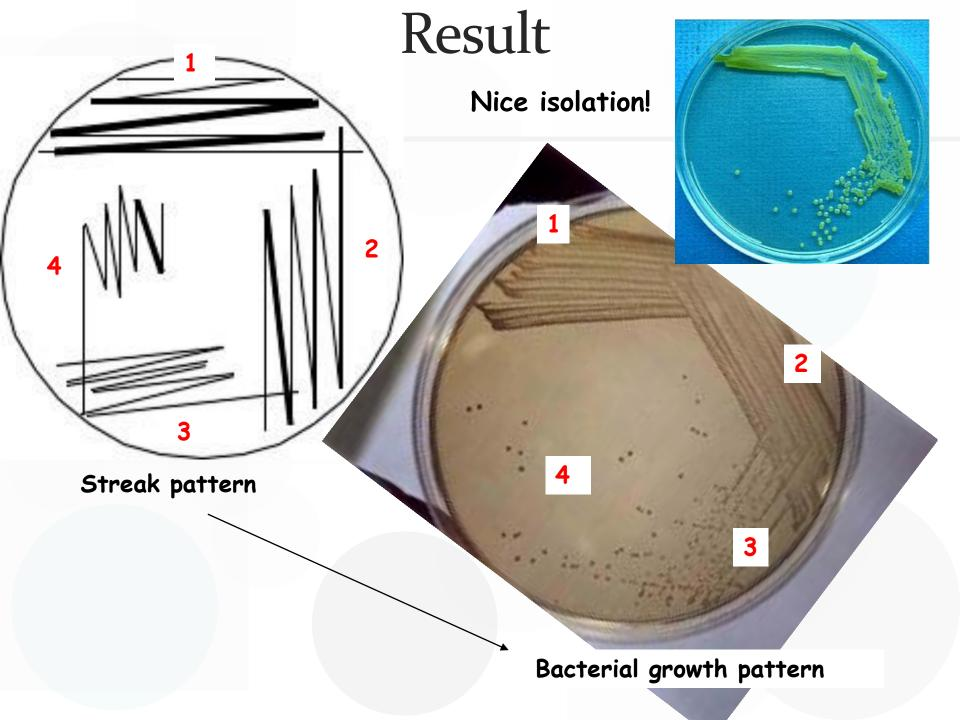
Purification of Bacteria :

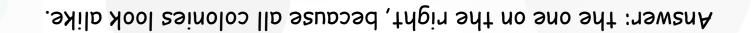
Streak plate Method

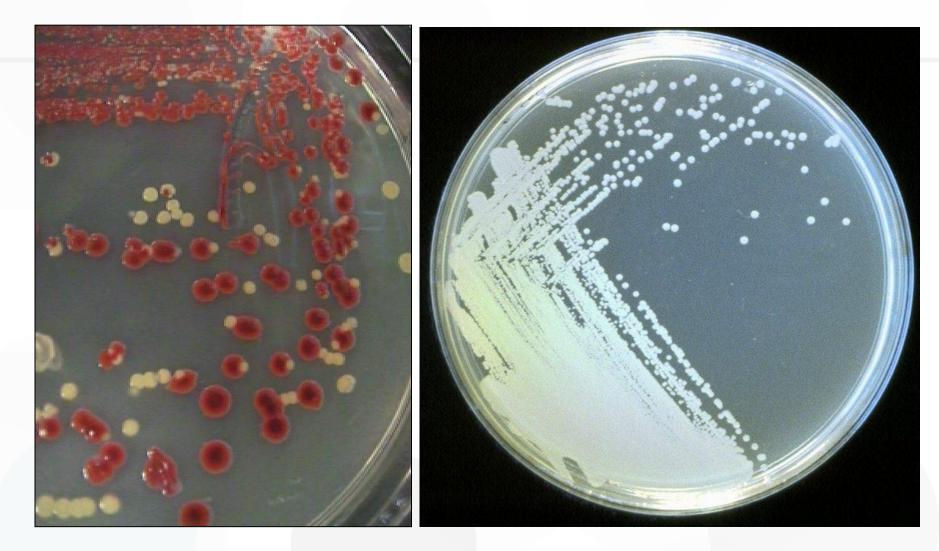
- Streak inoculum onto one portion of the plate
- Sterilize the loop
- Streak through the first inoculum and spread into second section
- Repeat several times
- Incubate it for 24 h. ,
- a single colony will be observed .











Which streak plate culture started as a pure culture. How can you tell?

Watch

https://www.youtube.com/watch?v=_1KP9zOtjXk

Characters of colony

Characters of colony

• Form

What is the basic shape of the colony? For example, circular, filamentous, etc.

• Margin

What is the magnified shape of the edge of the colony?

• Elevation


What is the cross sectional shape of the colony? Turn the Petri dish on end.

• Surface

How does the surface of the colony appear? For example, smooth, rough, dull, wrinkled etc.

• Pigmentation

For example, white, red, purple, etc.



Most bacterial colonies appear white, cream, or yellow in color, and fairly circular in shape.





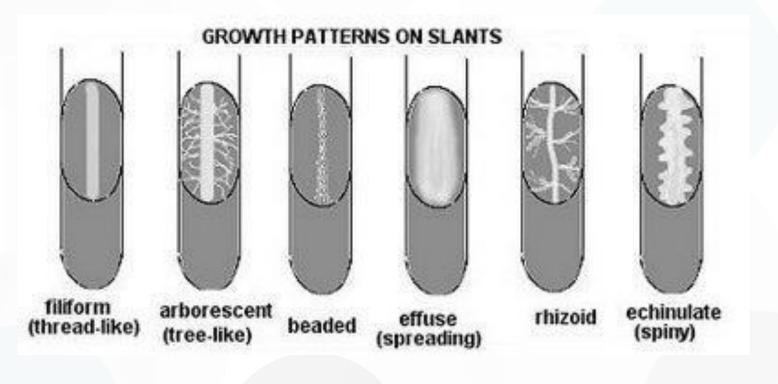
Inoculated Agar Slant

- 1.Label the sterile nutrient agar slant with the source of the culture .
- 2. Sterilize the loop.
- 3. Remove a loopful of broth from the culture tube.
- 4. Insert the loop into the sterile agar slant tube and starting at the base of the slant, draw the loop up the slant. Do not penetrate the agar. Sterilize the loop.
- 5. Incubate the slant at 37C for 24-48 hours.
- 6. Observe the slant for growth.

Result Inoculated Agar Slant, after incubation



MORPHOLOGY ON SLANT AGAR



Liquid medium


 In a liquid medium, the region in which the organism grows depends on the oxygen requirement of that particular species.


Liquid medium


- *Turbid
- *Pellicle


((thick growth at the top of the tube))

• *Sediment









How to characters of colony?

<u>https://www.slideshare.net/HiwrHastear/culture-</u> <u>characteristic-of-bacteria</u>

The End

أيشروق الشهراني أ.أمل الغامدي