## King Saud University

College of Engineering

IE – 462: "Industrial Information Systems"

Spring – 2020 (2<sup>nd</sup> Sem. 1440-41H)

Chapter 3

Data Modeling and Design – p2 – E-R Diagram

Prepared by: Ahmed M. El-Sherbeeny, PhD

- Introduction (p1)
- **E-R Diagram** (p2)
- Case Studies (p3)

- E-R Diagram (part-i)
  - Introduction to E-R Modeling
    - Introduction
    - Entities
    - Attributes
    - Candidate Keys and Identifiers
    - Other Attribute Types
    - Relationships

- E-R Diagram (part-ii)
  - Conceptual Data Modeling and the E-R Model
    - Degree of a Relationship
      - Unary Relationships
      - Binary Relationships
      - Ternary Relationships
    - Cardinalities in Relationships
      - Minimum and Maximum Cardinalities
      - Alternative Cardinality System
      - Semantic Net Diagram
    - Naming Relationships

- E-R Diagram (part-iii)
  - Conceptual Data Modeling and the E-R Model
    - Associative Entities
  - Supertypes and Subtypes
  - Business Rules

# INTRODUCTION TO E-R MODELING



# Introduction



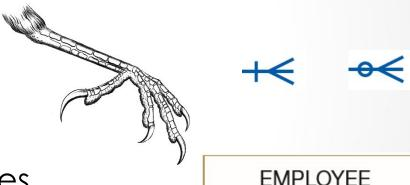
## Introduction to E-R Modeling

- Purpose of E-R modeling is to design a conceptual schema (model) of entities and their relationships for an organization/business
- Entity-relationship data model (E-R model): detailed, logical representation of:
  - data entities
  - o relationships, and
  - attributes: they represent properties of both the entities and their relationships

## Introduction to E-R Modeling

### Entity-relationship diagram (ERD):

- graphical representation of an E-R model
- utilizes several notations to show data in terms of the entities and relationships described by that data
  - notation mostly uses"crow's foot" symbols

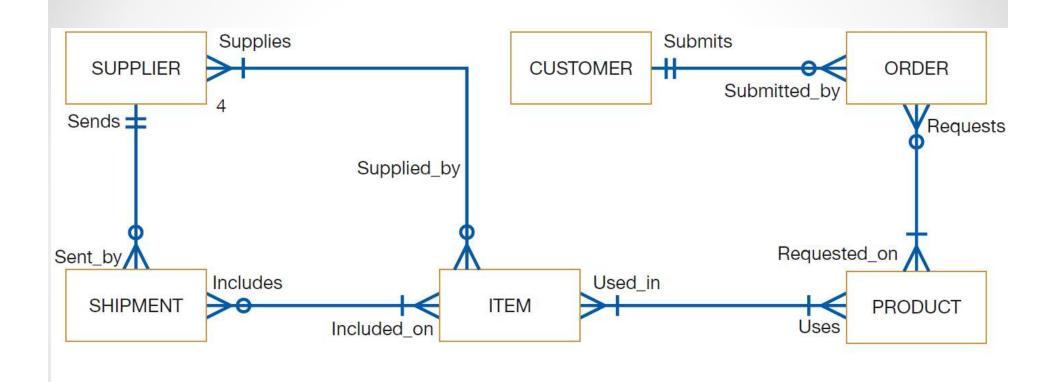


Employee\_ID

Employee\_Name(. . .)

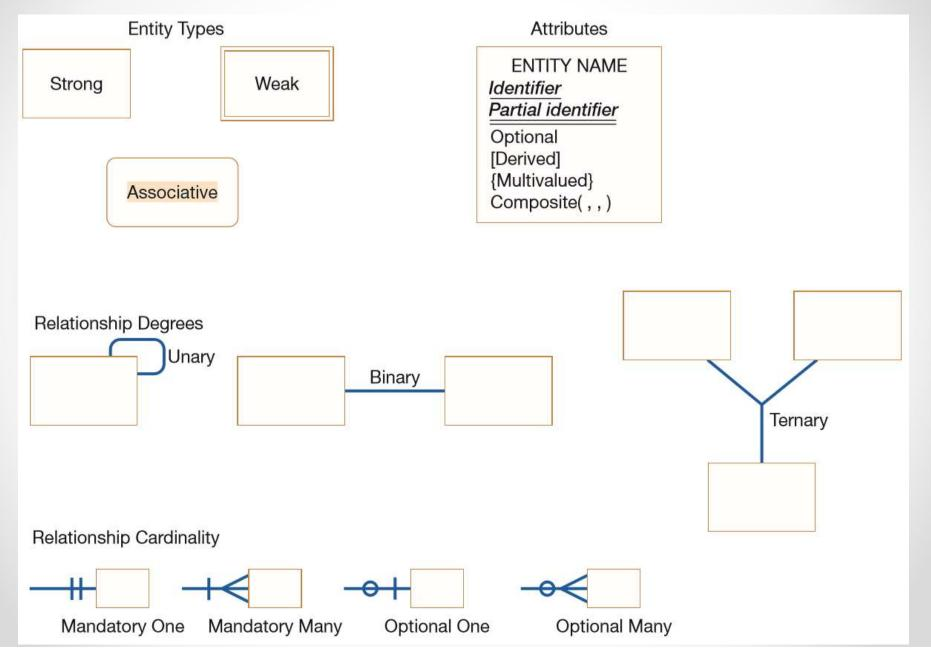
- places data attribute names within entity rectangles
- see next 2 slides for notations,
   which will be explained in detail in following sections

## Sample E-R Diagram





## **Basic E-R Notation**





### **Entity:**

- Class of persons, places, objects, events, or concepts for which the organization wishes to maintain data
- Represented by Q1 in <u>Table 8-1</u>
- Each entity must have a unique identity that distinguishes it from each other entity

### **Examples of Entities** (cont.):

- Persons: agency, contractor, customer, department, division, employee, instructor, student, supplier
- Places: sales region, building, room, branch office, campus, store, warehouse, state, shop floor
- Objects: book, machine, part, product, raw material, software license, software package, tool, vehicle model
- Events: application, award, cancellation, class, flight, order, registration, renewal, requisition, reservation, sale, trip, assignment
- Concepts: account, block of time, bond, course, fund, qualification, stock, work center

### **Entity Types vs. Entity Instances:**

- Important to distinguish between entity types and entity instances
- Entity type (aka entity class or –simply– entity):
  - collection of entities that share common properties/characteristics
  - o each entity type in an E-R model is given a name
  - name is placed inside a rectangle representing the entity
  - o each entity is described just once in a data model

EMPLOYEE COURSE ACCOUNT

### Entity Types vs. Entity Instances (cont.):

- Entity instance (aka instance):
  - a single occurrence of an entity
  - many instances of an entity type may be represented by data stored in the database

entity Student ID Last Name First Name Arnold 2144 **Betty** 3122 **Taylor** John Lisa 3843 Simmons 9844 Macy Bill instance 2837 Heather Leath 2293 Wrench Tim

• 16

#### **Common Mistakes with Data Entities:**

- Many people confuse
  - o data entities with sources/sinks or system outputs,
  - relationships with data flows
- Avoid this problem with a simple rule:
  - o true data entity will have many possible instances,
  - o each instance has a distinguishing characteristic
- Example below, "sorority expense system":
  - o do we need to keep track of data about the treasurer?

TREASURER

**ACCOUNT** 

**EXPENSE** 

### **Naming Entity Types:**

- Should use all capital letters
  - o e.g. EMPLOYEE
- Should be named by a singular noun
  - o e.g. CUSTOMER, STUDENT, or AUTOMOBILE
- Use simple, concise nouns
  - e.g. use REGISTRATION instead of STUDENT REGISTRATION FOR CLASS
- Name should be descriptive/specific to company
  - e.g. instead of just using ORDER,
     use PURCHASE ORDER
     (to distinguish between it and CUSTOMER ORDER)



#### Attribute:

- A named property or characteristic of an entity that is of interest to the organization
- Represented by Q3 in <u>Table 8-1</u>
- Some typical entity types and associated attributes:
  - STUDENT: Student\_ID, Student\_Name, Home\_Address, Phone\_Number, Major
  - AUTOMOBILE: Vehicle\_ID, Color, Weight, Horsepower
  - EMPLOYEE: Employee\_ID, Employee\_Name, Payroll\_Address, Skill

### Naming Attributes:

- Use initial capital letter, followed by lowercase letters
- Use nouns for names; e.g. Age
- Use underscores to separate words (optional);
   e.g. Customer\_ID, Product\_Minimum\_Price
- Attribute name should be unique:
  - no 2 attributes of same entity type may have the same name
  - preferable no two attributes have the same name (i.e. across all entity types)
- Follow a standard format for naming attributes:
  - e.g. using Student\_GPA
     as opposed to GPA\_of\_Student

### Using Attributes in E-R Diagram:

- Place the name inside the rectangle for associated entity
- We use different notations to distinguish between different types of attributes (to be discussed next)

EMPLOYEE

Employee\_ID

Employee\_Name(. . .)

Birth\_Date

ENTITY NAME

Identifier
Partial identifier
Optional
[Derived]
{Multivalued}
Composite(,,)



## Candidate Key (aka Primary key):

- It's an attribute (or combination of attributes) that uniquely identifies each instance of an entity type
- Represented by Q2 in <u>Table 8-1</u>
- e.g. candidate key for a STUDENT entity type might be Student\_ID

#### **Identifiers**:

- Some entities may have > 1 possible candidate key;
   e.g. for EMPLOYEE data entity:
  - possible candidate key: Employee\_ID
  - another possible candidate key: Employee\_Name and Address (assuming no two employees with the same name live at the same address)
  - designer must choose one of the candidate keys as identifier thus:
- Identifier: candidate key that has been selected as the unique, identifying characteristic for entity type
  - it is represented by placing a solid underline below identifier

STUDENT

Student\_ID

Student\_Name

Student\_Campus\_Address

Student\_Campus\_Phone

### **Criteria for Selecting Identifiers:**

- Choose a candidate key that will not change its value over life of each instance of the entity type
  - e.g. don't pick identifier for EMPLOYEE: combination of Employee\_Name and Payroll\_Address
- Choose candidate key so that, for each instance of the entity, the attribute is guaranteed to have:
  - valid values and
  - not be 'null' (note, special controls in data entry can eliminate possibility of errors, e.g. use of '\*')

## Criteria for Selecting Identifiers (cont.):

- Avoid so-called "intelligent identifiers"
  - e.g. first 2 digits of a key for a PART entity may indicate the warehouse location
  - note that such codes are often modified, and this would make primary key values invalid
- Example here:
  - representation for a STUDENT entity type using E-R notation
  - o STUDENT has:
    - a simple identifier, Student\_ID, and
    - 3 other simple attributes

STUDENT

Student\_ID

Student\_Name

Student\_Campus\_Address

Student\_Campus\_Phone



### Single-valued attribute:

- attribute that may take one entry in each instance of that attribute
- e.g. there is only 1 employee ID number to be entered in each instance of the attribute Employee\_ID

#### Multi-valued attribute:

- o an attribute that may take
   on > 1 value for each
   entity instance
- e.g. Skill is a multivalued attribute
   (since each employee can have > 1 skill)
- special symbol indicates that it is multivalued: { }

EMPLOYEE
Employee\_ID
Employee\_Name
Payroll\_Address
{Skill}

## Repeating group:

- A set of two or more multi-valued attributes that are logically related
- e.g. employee entity with multivalued attributes for data about each employee's dependents:
  - data includes: dependent name, age, and relation to employee
  - o dependents: spouse, child, parent, etc.
  - data are multivalued attributes about employee
  - we show this by using one set of curly brackets around the data that repeats together
  - o we call this a repeating group

EMPLOYEE

Employee\_ID

{Dep\_Name,

Dep\_Age,

Dep\_Relation}

Repeating group of dependent data

### Weak entity:

- Second approach to representing a repeating group:
  - o consider dependents as entities
  - we separate the repeating data into another entity, called a weak (or attributive) entity
  - weak entity is designated by:
    - rectangle with a double line border and
    - relationship to link the weak entity to its associated regular entity (using double line)

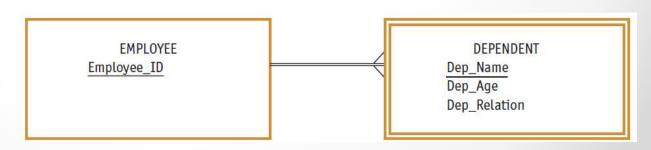
**EMPLOYEE** DEPENDENT Dep\_Name Employee\_ID Dep Age Dep Relation

Weak entity for dependent data

### Weak entity (cont.):

- Examine example below:
  - use a weak entity, DEPENDENT
  - establish relationship between DEPENDENT and EMPLOYEE
  - crow's foot next to DEPENDENT: there may be many DEPENDENTs for the same EMPLOYEE
  - identifier of DEPENDENT: dependent's name + ID of the employee, or use a double underline for <u>Dep\_Name</u> to designate it as a partial identifier

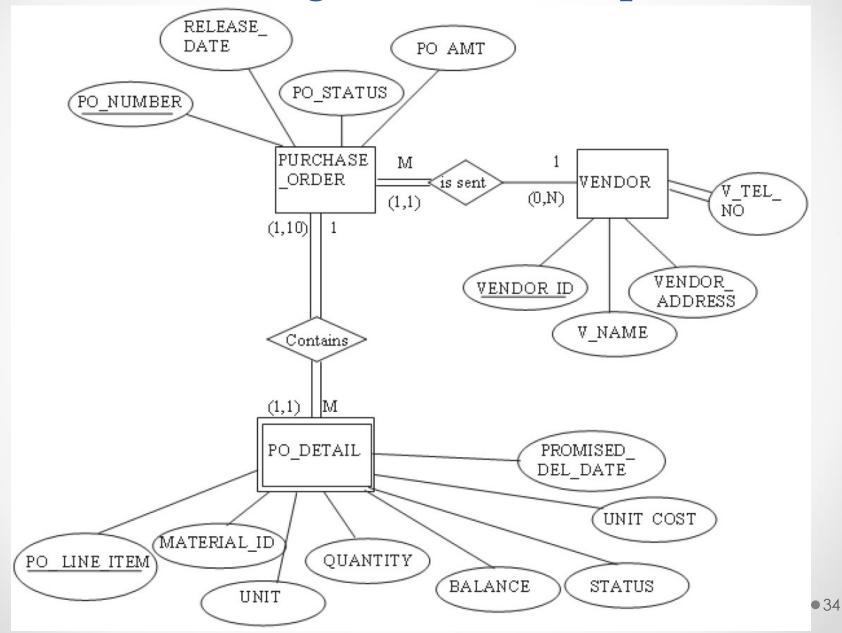
Weak entity for dependent data



## Weak and Strong Entities (Example)

- E-R diagram uses a box to represent an entity set (PURCHASE\_ORDER, PO\_DETAIL, and VENDOR)
- E-R diagrams distinguish between weak and strong entities
  - entity is weak if its existence is dependent on the existence of another entity
  - e.g. of this occurs in the case of PO\_DETAIL: PO\_DETAIL is dependent on the existence of PURCHASE\_ORDER

## Weak and Strong Entities (Example) – Cont.



- Required attribute: an attribute that must have a value for every entity instance
  - shown in bold letters (list!)
- Optional attribute: an attribute that may not have a value for every entity instance
  - shown in normal letters (list!)

#### **EMPLOYEE**

Employee\_ID

Employee\_Name(First\_Name, Last\_Name)

Date\_of\_Birth

[Employee\_Age]

Required, optional, composite, and derived attributes

- Composite attribute: an attribute that has meaningful component parts
  - o e.g. Name or Address
  - components are shown between brackets () (list!)
- Derived attribute: an attribute whose value can be computed from related attribute values
  - shown inside square brackets: [] (list!)
- Notations for each attributes type is shown below

ENTITY NAME

Identifier
Partial identifier
Optional
[Derived]
{Multivalued}
Composite(,,)

EMPLOYEE

Employee\_ID

Employee\_Name(First\_Name, Last\_Name)

Date\_of\_Birth
[Employee\_Age]

Required, optional, composite, and derived attributes

# Relationships



## Relationships

## Relationship:

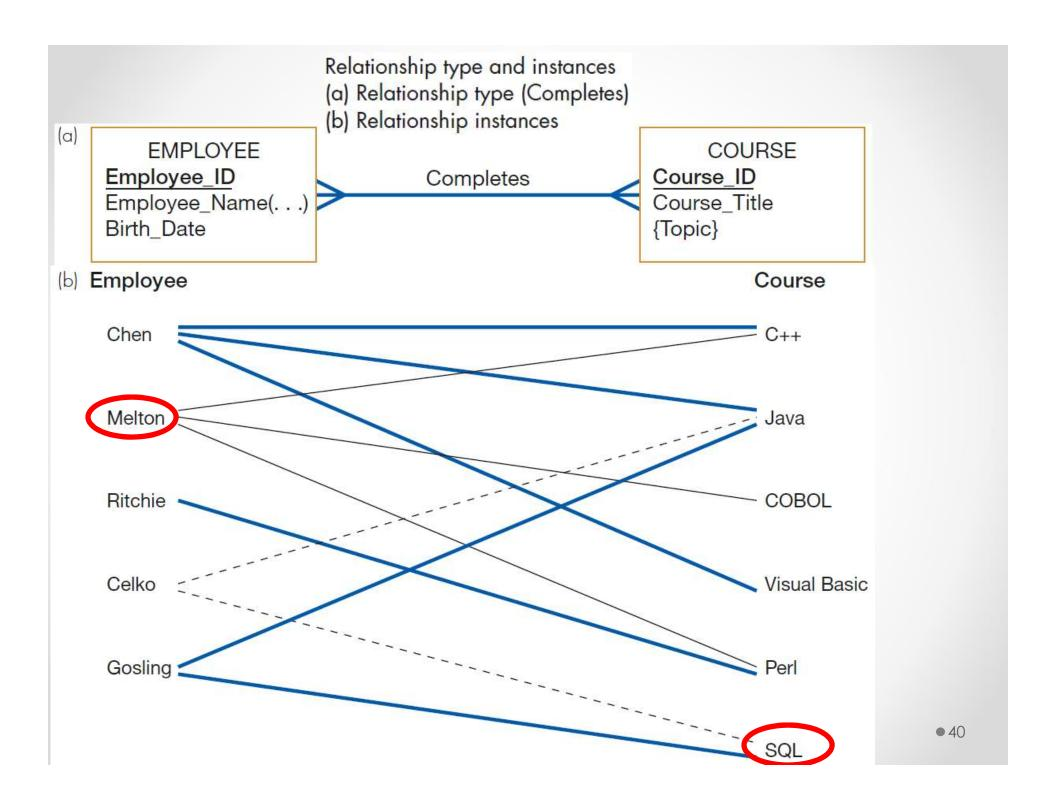
ENTITY Relationship
TYPE

- It is association between the instances of one or more entity types that is of interest to the organization
- It is the 'glue' that holds together the various components of an E-R model
- Represented by Questions 5, 7, and 8 in Table 8-1
- Labeled with verb phrases since usually means that an event has occurred
- Note, some standards use <u>two verb phrases</u> for a relationship name (so it can be read in two directions), while some only use <u>one verb phrase</u>

## Relationships

### Relationship (cont.):

- Consider example shown on next slide:
  - training department in a company wants to track which training courses employees have completed
  - this leads to a relationship called Completes between the EMPLOYEE and COURSE entity types
  - o this is a many-to-many relationship:
    - each employee may complete >1 course
    - each course may be completed by >1 employee
  - o we can use Completes relationship to determine:
    - courses a given employee has completed
    - identity of each employee who has completed a particular course



### Videos to Watch

- Entity Relationship Diagram (ERD) Tutorial Part 1 https://youtu.be/QpdhBUYk7Kk
- Entity Relationship Diagram (ERD) Tutorial Part 2
   https://youtu.be/-CuY5ADwn24
- Entity-Relationship Diagrams (another system)
   <a href="https://youtu.be/c0\_9Y8QAstg">https://youtu.be/c0\_9Y8QAstg</a>
- Entity Relationship Diagram (ERD) Training Video https://youtu.be/-fQ-bRllhXc

### **Sources**

- "Chapter 3: Database Modeling and Design"; Slides by Dr. Sabeur Kosantini (2017)
- "Types of Database Management Systems" (2017)
  by Arjun Panwar, c-sharpcorner.com; Available at:
  <a href="https://www.c/sharpcorner.com/UploadFile/65fc13">https://www.c/sharpcorner.com/UploadFile/65fc13</a>
  /types-of-database-management-systems/
- Modern Systems Analysis and Design. Joseph S.
   Valacich and Joey F. George. Pearson. Eighth Ed.
   2017. Chapter 8.
- Design of Industrial Information Systems. Thomas Boucher, and Ali Yalcin. Academic Press. First Ed. 2006. Chapter 3.

## Gathering Info. for Conceptual Data Modeling

#### TABLE 8-1 Requirements Determination Questions for Data Modeling

- 1. What are the subjects/objects of the business? What types of people, places, things, materials, events, etc. are used or interact in this business, about which data must be maintained? How many instances of each object might exist?—data entities and their descriptions
- 2. What unique characteristic (or characteristics) distinguishes each object from other objects of the same type? Might this distinguishing feature change over time or is it permanent? Might this characteristic of an object be missing even though we know the object exists?—primary key
- 3. What characteristics describe each object? On what basis are objects referenced, selected, qualified, sorted, and categorized? What must we know about each object in order to run the business?—attributes and secondary keys
- 4. How do you use these data? That is, are you the source of the data for the organization, do you refer to the data, do you modify it, and do you destroy it? Who is not permitted to use these data? Who is responsible for establishing legitimate values for these data?—security controls and understanding who really knows the meaning of data

## Gathering Info. for Conceptual Data Modeling

#### TABLE 8-1 Requirements Determination Questions for Data Modeling

- 5. Over what period of time are you interested in these data? Do you need historical trends, current "snapshot" values, and/or estimates or projections? If a characteristic of an object changes over time, must you know the obsolete values?—cardinality and time dimensions of data
- 6. Are all instances of each object the same? That is, are there special kinds of each object that are described or handled differently by the organization? Are some objects summaries or combinations of more detailed objects?—supertypes, subtypes, and aggregations
- 7. What events occur that imply associations among various objects? What natural activities or transactions of the business involve handling data about several objects of the same or a different type?—relationships and their cardinality and degree
- 8. Is each activity or event always handled the same way or are there special circumstances? Can an event occur with only some of the associated objects, or must all objects be involved? Can the associations between objects change over time (for example, employees change departments)? Are values for data characteristics limited in any way?—integrity rules, minimum and maximum cardinality, time dimensions of data

• 44