King Saud University

College of Engineering

IE – 462: "Industrial Information Systems"

Spring – 2020 (2nd Sem. 1440-41H)

Chapter 4:

Structured Analysis and Functional Architecture Design – p1 – IDEF0 – ii – Case Study

Prepared by: Ahmed M. El-Sherbeeny, PhD

Lesson Overview

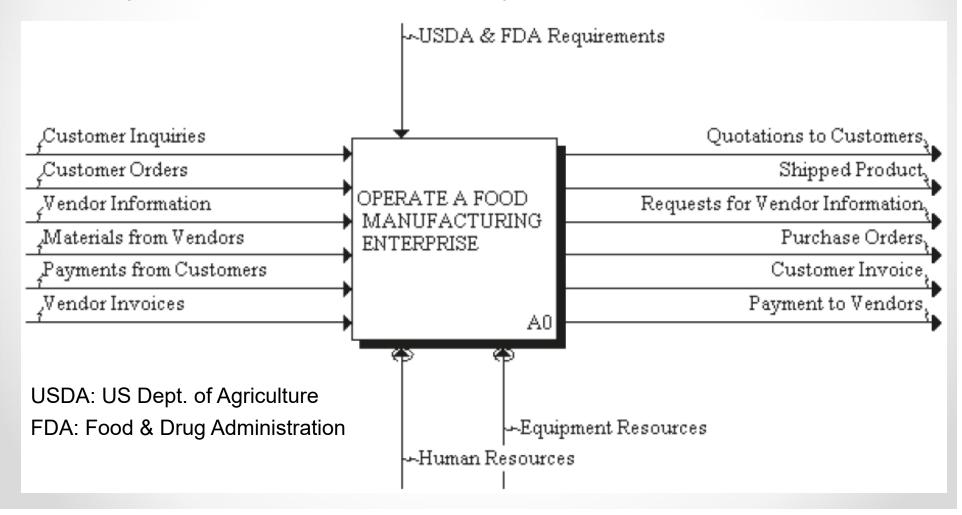
- Modeling IIS (p1)
- Integrated Computer-Aided Manufacturing Definition 0 (IDEF0) – (p1)
- Data Flow Diagram (DFD) (p2)

Functional Modeling

Integrated Computer-Aided Manufacturing Definition 0 (IDEF0) – cont'd

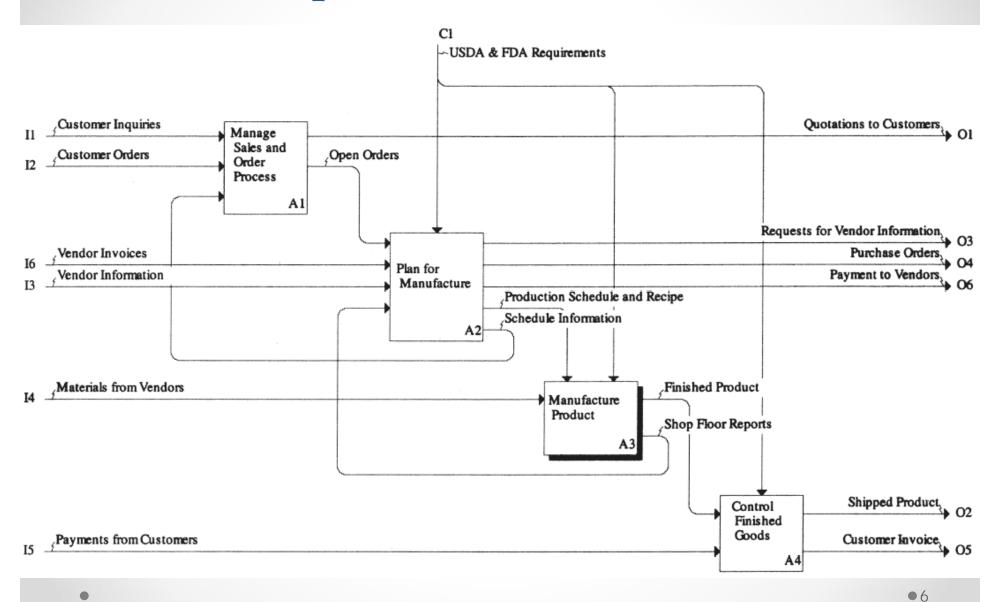
An Integrated IDEF0 Model of an Entire Manufacturing Enterprise

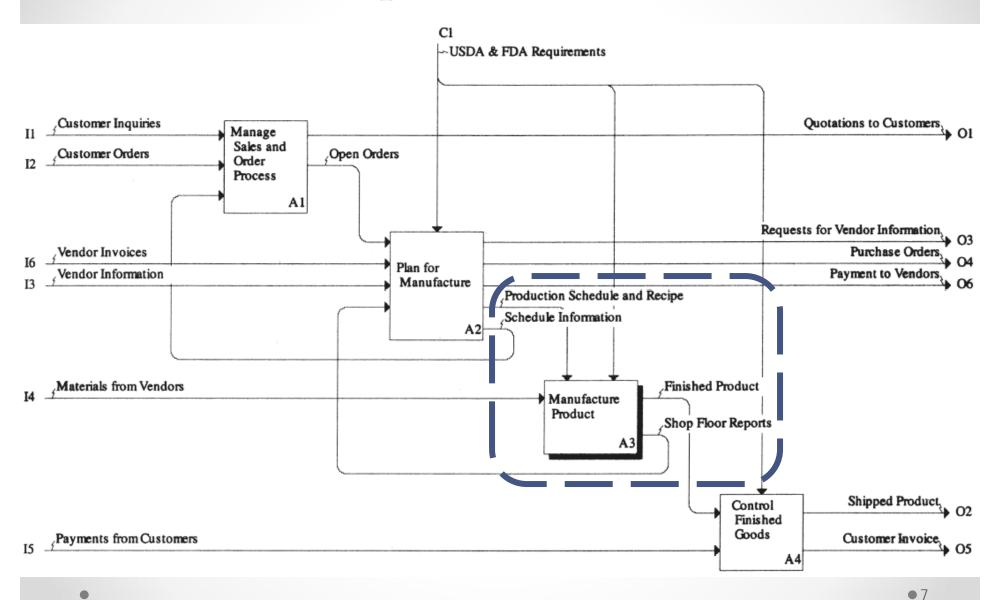
Top-level view of the enterprise: Node A0



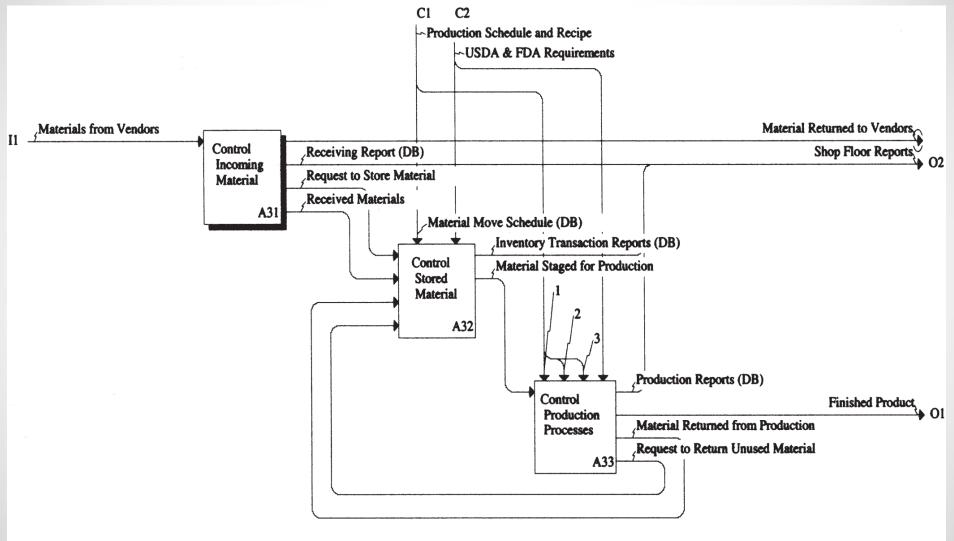
Breakdown structure:

- A0 Operate a Food Manufacturing Enterprise
 - A1 Manage Sales and Order Process
 - A2 Plan for Manufacture
 - A3 Manufacture Product
 - A4 Control Finished Goods





- A0 Operate a Food Manufacturing Enterprise
 - A1 Manage Sales and Order Process
 - A2 Plan for Manufacture
 - A3 Manufacture Product
 - A31 Control Incoming Materials
 - A32 Control Stored Material
 - A33 Control Production Processes
 - A4 Control Finished Goods



- 1 Retort Processing Information (DB)
- 2 Cook Sheet (DB)
- 3 Day Production Schedule (DB)

Concept of tunneling

- Material Returned to Vendors
 Shop Floor Reports
- e.g. output of activity <u>A31</u>, labeled "Material Returned to Vendors"
 - Note the tunnel on the arrowhead of the arc
- A tunnel arrow can represent:
 - (1) an *external* arrow that did not appear in the parent diagram (i.e. it has a <u>hidden source</u>) or,
 - (2) an arrow that goes to another activity but does not appear explicitly on the destination activity (i.e. a <u>hidden</u> <u>destination</u>)
- Tunneling is used when it is not convenient to show all I's, O's, controls, or mechanisms at every level of the hierarchy

• 10

Concept of bundling

- e.g. node A2 provides a control for activity node
 A3 called "production schedule and recipe"
- Production schedule:
 - o Daily schedule for production of a particular product
- Recipe includes:
 - Steps in the production process
 - Materials/ingredients used at each step to make the product, and
 - Critical operating parameters of the production line (e.g. temperatures, time settings for cooking and sterilization)

Production schedule and recipe documents:

(1) retort processing information:

"retort": chamber of superheated water for sterilizing packaged food products

(2) cook sheet:

formula that must be used for each product; includes ingredients and equipment settings

(3) day production schedule:

which production lines will be used to produce each of the products to be made that day, and order of production (for multiple products)

(4) material move schedule:

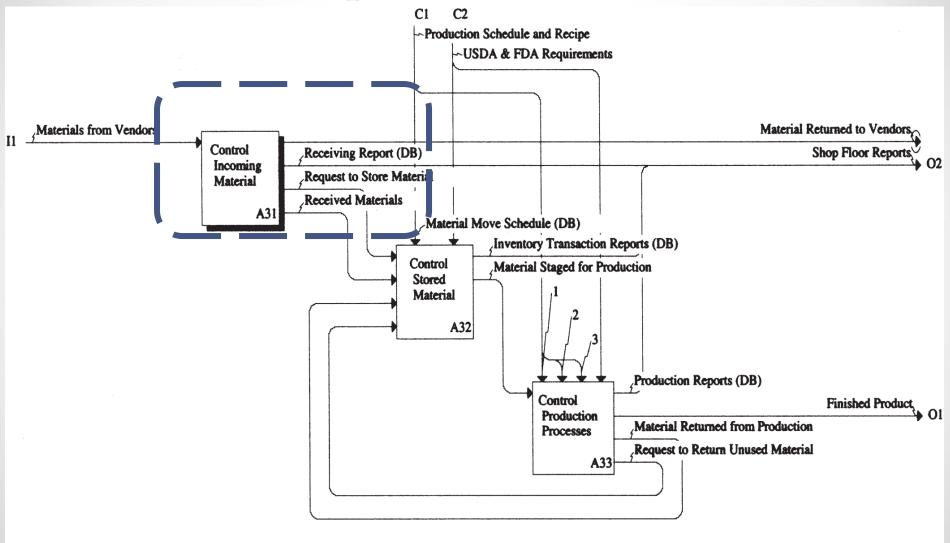
tells forklift truck operator which lots of ingredients to transfer from storage to production

Indication of **DB** on control documents

- DB: database
- This informs reader that this is information that is derived from some data source (e.g. electronic)
- Note, this notation is not part of the IDEF0 methodology (only added here for convenience)

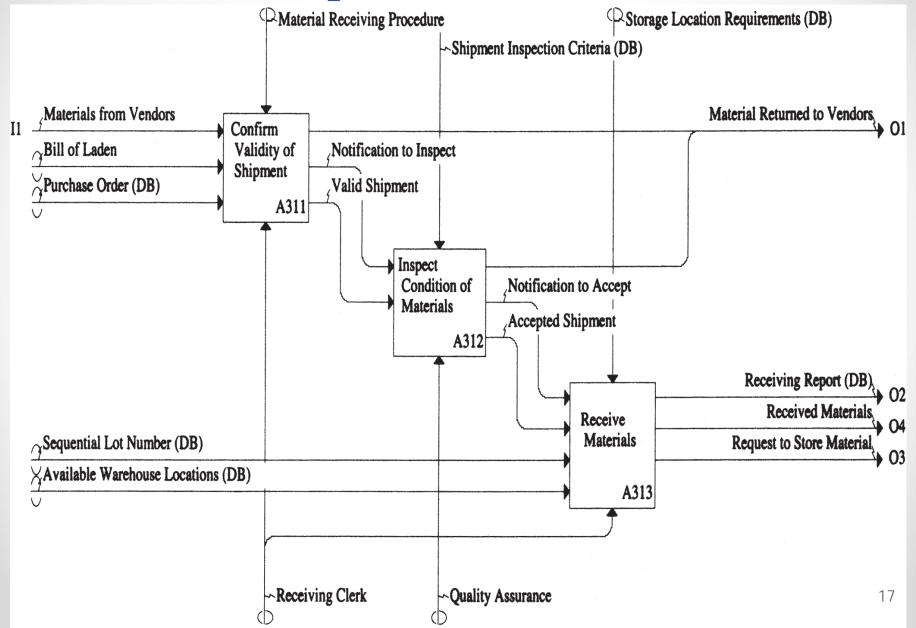
Elemental nodes

- Elemental level is the most detailed level of analysis of functions
- We will focus on <u>node A31</u>, "Control Incoming Material"
- Elemental nodes:
 - should be prepared with those individuals within the enterprise who are actors in the process
 - should give clear conceptual understanding of the processes that are taking place and
 - should give information requirements at each stage of the process
 - elemental nodes are described in detail in next slides



- 1 Retort Processing Information (DB)
- 2 Cook Sheet (DB)
- 3 Day Production Schedule (DB)

- A0 Operate a Food Manufacturing Enterprise
 - A1 Manage Sales and Order Process
 - A2 Plan for Manufacture
 - A3 Manufacture Product
 - A31 Control Incoming Materials
 - A311 Confirm Validity of Shipment
 - A312 Inspect Condition of Materials
 - A313 Receive Materials
 - A32 Control Stored Material
 - A33 Control Production Processes
 - A4 Control Finished Goods



- Node A311: Confirm validity of shipment
 - Try to trace the story/narrative here on the decomposition chart
 - First, the shipment arrives
 - o The receiving clerk (note the <u>mechanism arc</u>) compares,
 - paperwork that comes with the shipment (bill of laden) with the
 - o enterprise's **purchase order** (PO)
 - o If the material in the <u>2 inputs</u> (BOL and PO) are matching ⇒ shipment is accepted
 - o therwise, the shipment is refused (return to vendor)
 - This procedure is defined as the "material receiving procedure" (by the enterprise management)

- Node A312: Inspect condition of material
 - Receiving clerk notifies quality assurance (QA) that material has arrived
 - ⇒ QA personnel examine condition of truck contents (using shipment inspection criteria):
 - e.g. broken containers can result in a partial/total rejection of the shipment
 - Note, this is not an inspection of the quality of individual materials
 - o such testing is performed in **quality control** (QC) lab after the material is stored in the warehouse and before it is used in production
 - When quality assurance clears the shipment for acceptance, the receiving clerk is notified

- Node A313: Receive materials
 - o Record of shipments: on a form called a **receiving report**

RECEIVING REPORT

Supplier: General Provisions Purchase Order No.: PO3502

125 Common St. Date Received: June 25 2006

Boise, ID 44830

Quantity accepted not accepted		Mfg. Lot No.	Ite m Code	Mat'L Lot No.	Description			Storage Location	
1000		1275	RM805	97275	Tomato Paste, 1 gallon cans			Area A, Aisle 1 tier 1, bins 10-18	
300		1283	ш	97276	11	11	11	П	Area A, Aisle 1 Tier 2, Bins 10-13
	100	п	п		п	11	п	п	returned ⁽¹⁾

Comments: (1) returned due to case damage and badly dented containers.

Received by: J. Solls

- Node A313: Receive materials (contd.)
 - o Upon accepting shipment, the receiving clerk:
 - o shipment is unloaded and made available for storage
 - assigns lot numbers to accepted material
 - o lot numbers are assigned as sequential numbers and obtained by the clerk from a data source (DB)
 - clerk also assigns material to storage location based on material location requirements/location availability
 - o forklift truck operator is informed of the location to which the material should be moved (indicated by the <u>output arrow</u> "Request to Store Raw Materials")

Sources

- Design of Industrial Information Systems. Thomas Boucher, and Ali Yalcin. Academic Press. First Ed. 2006. Chapter 4.
- Some useful videos:
 - Function modelling using IDEF0: The basics of functions, inputs, outputs, mechanisms and controls (https://youtu.be/xyO5n6Ay-11)
 - AloWin Tutorial "Manage a Coffee Shop" (https://youtu.be/kHDNIFclsiY)

● IE462