RESULT INTERPRETATION of COLONY COUNTING ON AGAR PLATE

140 MIC Amal Alghamdi

Serial Dilution Protocol

STEP 1: Determine the appropriate plate for counting:

STEP 2: Determine the total dilution for the dilution tubes:

Dilution factor = amount of specimen transferred divided by the total volume after transfer[amount of specimen transferred + amount of diluent already in tube].

STEP 3: Determine the amount plated (the amount of dilution used to make the particular pour plate or spread plate).

STEP 4: Solve the problem

STEP 1: Determine the appropriate plate for counting:

- Look at all plates and find the one with 30-300 colonies.
- Use the total dilution for the tube from where the plate count was obtained.
- If duplicate plates (with same amount plated) have been made from one dilution, average the counts together.

STEP 2: Determine the total dilution for the dilution tubes:

- Determine the dilution factor for each tube in the dilution series.
- Multiply the individual dilution factor for the tube and all previous tubes.

To calculate this dilution series:

Determine the dilution factor of each tube in the set.

Dilution factor for a tube = Volume of specimen transferred in ml Volume of specimen transferred + volume of diluent in tube

But after the first tube, each tube is a dilution of the **previous** dilution tube.

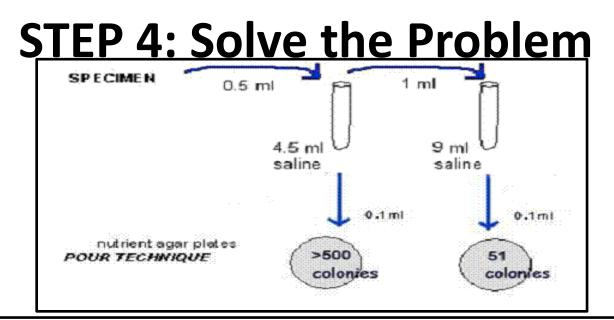
SO.....

Total dilution factor = previous dilution factor of tube X dilution of next tube

FOR Example: If the 1st Dilution Factor= 0.5 ml added to 4.5ml = 0.5/5.0 = 5/50 = 1/10 for 1st tube The 2nd dilution = 1ml added to 9ml = 1/10 (2nd tube) **X** previous dilution of 1/10 (1st tube) = total dilution of 1/100 for 2nd tube.

STEP 3: Determine the amount plated

• There is nothing to calculate here: the value will be stated in the procedure, or it will be given in the problem.



As shown in the example above:

٦

The countable plate is the one with **51** colonies.

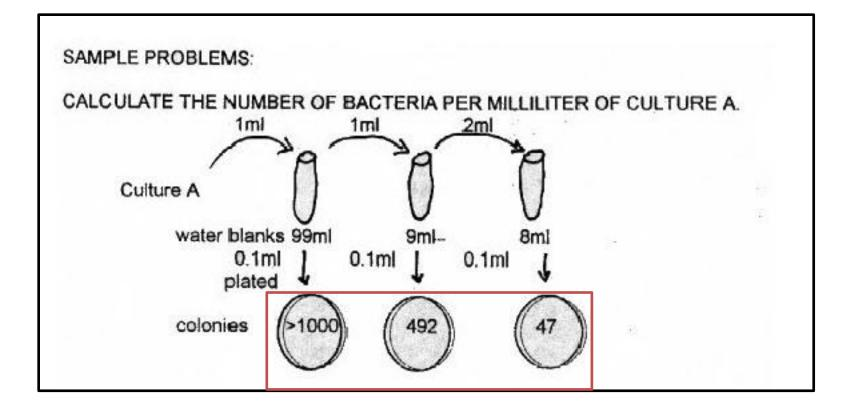
2. The total dilution of the 2nd tube from which that pour plate was made = $1/10^2$

3. The amount used to make that pour plate = **0.1ml** (convert to 1/10 - it is easier to multiply fractions and decimals together).

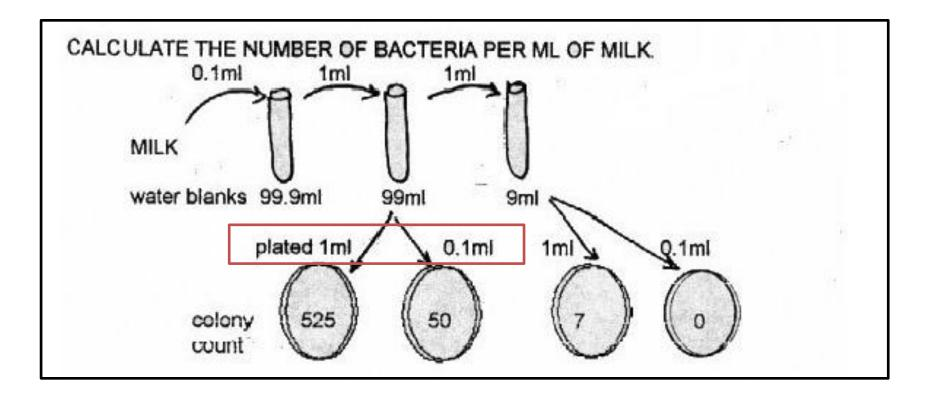
```
<u>51 colonies</u> = 51 X 10<sup>3</sup> = 5.1 X 10<sup>4</sup> CFU/ml
1/10<sup>2</sup> X 1/10
```

<u>45 colonies</u> = 45 X 10⁴ = **4.5 X 10⁵** OR **450,000/ml** CFU/ml **1/10³ X 1/10**

STEP 4: Solve the Problem 1



STEP 4: Solve the Problem 2



STEP 4: Solve the Problem 3

Individual home work:

